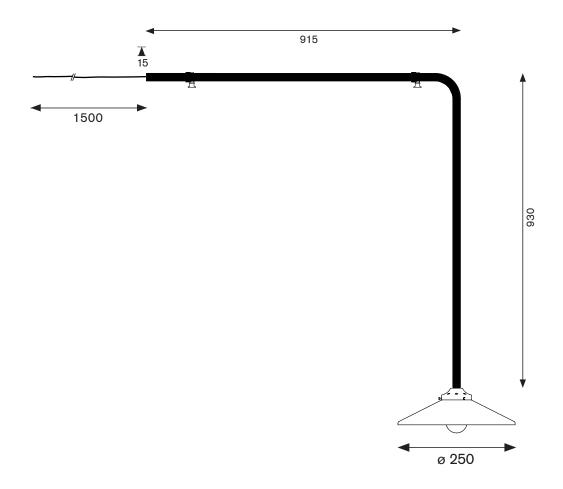
instruction manual ceiling lamp n°1

valerie objects

V9018001 M / Z







protection class 1: the fitting must be earthed



the maximum wattage indicated in each lighting unit, for example, must not be exceeded



for indoor use only, where direct contact with water is impossible



this luminaire was designed to work only with the indicated voltage



observe the indicated minimum distance between the lamp and the illuminated materials/objects



the armature can be used in combination with a dimmer. consult the sales outlet for the correct type

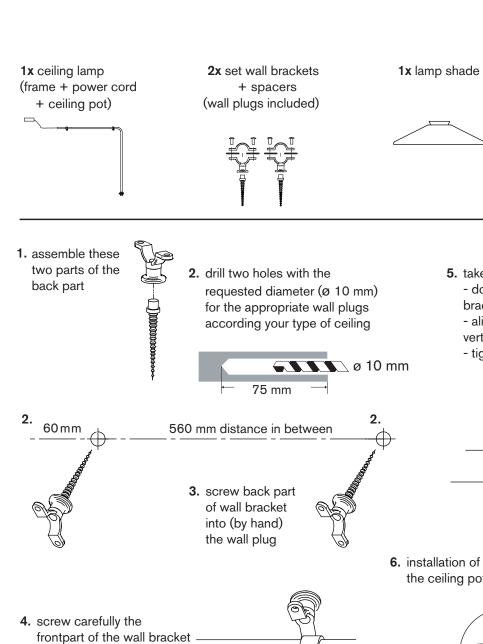


not to be disposed with domestic waste in rubbish bin, bring it to a staging area for electrical waste

safety directions

Please study the instruction manual carefully before installing or using this product. Keep this user manual for further reference / two persons needed for installation.

- 1. The luminaires may only be installed by authorized and qual ed technicians according valid regulations for electrical istallation.
- Maintenance of the luminaires is limited to their surfaces. During maintenance no moisture can come into contact with any areas of the terminal connections or voltage control parts.
- 3. Take account of the minimal separation distance from other objects and the room required around the fitting.
- 4. If in any doubt, consult a professional, taking local installation requirements into account. Some countries stipulate that lighting may be installed only by registered installers.
- 5. When replacing a lamp, wait for it to cool, for a minimum of 5 minutes.
- 6. Clean with a clean, dry cloth or brush, use no solvents or abrasives. Avoid dampness on all electrical components.
- 7. Take account of all available technical information.
- If the external exible cable or cord of this luminaire is damaged, it shall be exclusively replaced by the manufaturer or his service agent or a similar qual ed person in order to avoid a hazard.



on the back part (by hand) make sure the spacers ____

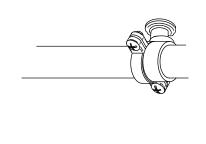
are in between

1.

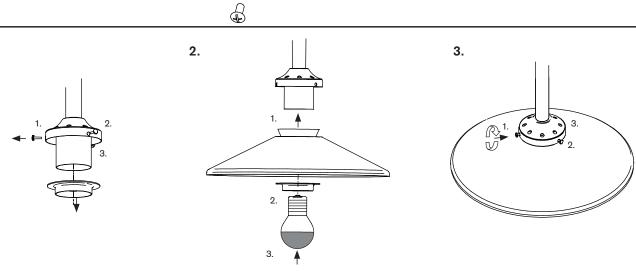
1x Led bulb silvered cap 4W - 350lm 2700 K (dimmable) energy class A+

5. take care:do not screw the wall brackets tightalign careful the correct vertical hanging position

- tight both brackets



the ceiling pot



www.valerie-objects.com